GO Team Meeting

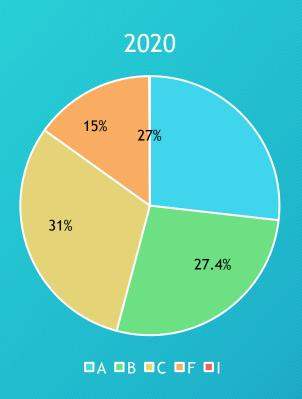
Principal Report 11/18/20

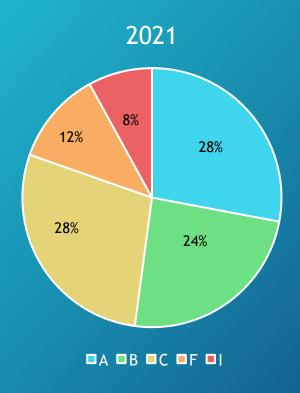
Kudos Class of 2020! Grad Rate Increase





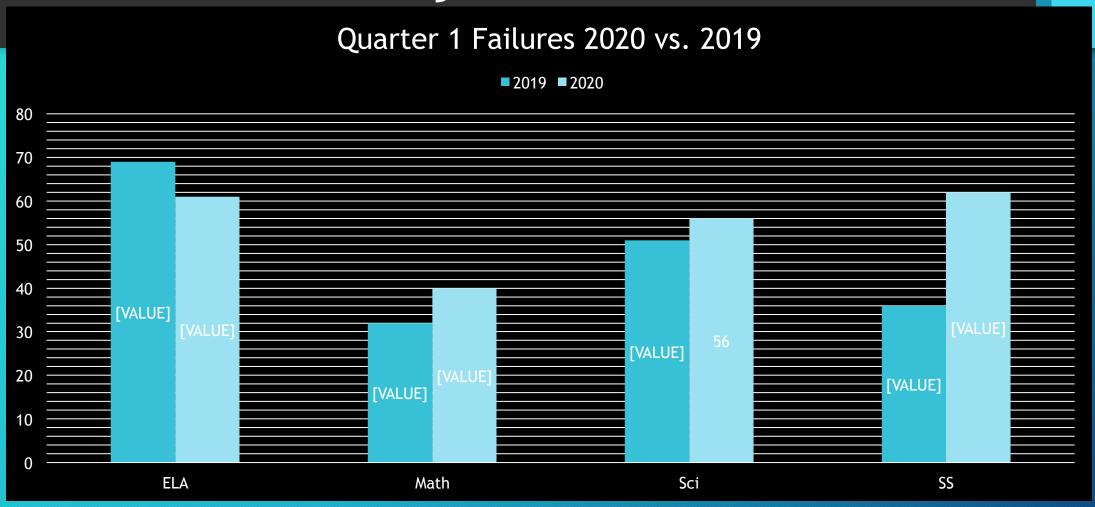
Failure Rate Improvement



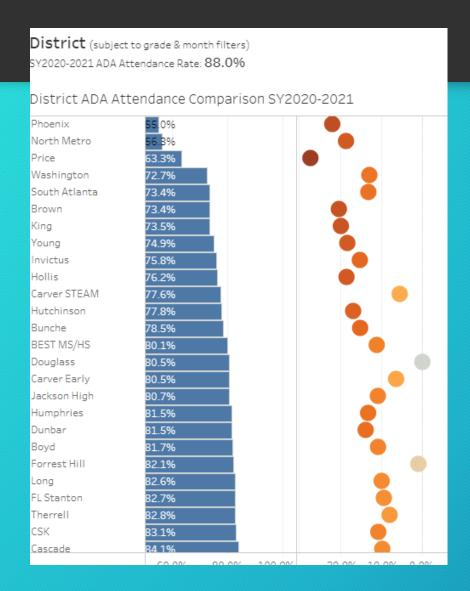


Although, we noted a 3% decrease in course failures, the concern is the 8% increase in incompletes.

Core Subject Failure Rates



Attendance Data





School Intervention Proposal

Month	Monday	Tuesday	Wednesday	Thursday	Friday	Saturday
November						Senior Saturdays 9-12 (Credit Recovery Tutorials- 11/7, 11/15, 11/21)
December	No Intervention	During and After school support	Intervention Day- Small group Literacy Intervention, SEL/ Behavioral Support, Credit Recovery and Teacher Initiated F2F Intervention	During and After school support	One on One- F2F during school option	School wide Tutorial (Credit Recovery, Course Intervention, EOC Prep)
January	No Intervention	During and After school support	Intervention Day- Small group Literacy Intervention, SEL/ Behavioral Support, Credit Recovery and Teacher Initiated F2F Intervention	During and After school support	One on One- F2F during school option	School wide Tutorial (Credit Recovery, Course Intervention, EOC Prep)
February	No Intervention	After school intervention	After school intervention	After school intervention	No Intervention	School wide Tutorial (Credit Recovery, Course Intervention, EOC Prep)
March	No Intervention	After school intervention	After school intervention	After school intervention	No Intervention	School wide Tutorial (Credit Recovery, Course Intervention, EOC Prep)
April	No Intervention	After school intervention	After school intervention	After school intervention	No Intervention	School wide Tutorial (Credit Recovery, Course Intervention, EOC Prep)